# OMA-206P Portable Process Analyzer

Applied Analytics Data Sheet No. DS-002A



### A window into your process since 1994.

The OMA Process Analyzer continuously measures chemical concentrations and physical properties that can be correlated from the 200-1100 nm (UV-Vis / SW-NIR) absorbance spectrum.

Model OMA-206P deploys the OMA design in a highly portable, rugged suitcase enclosure.

#### Features

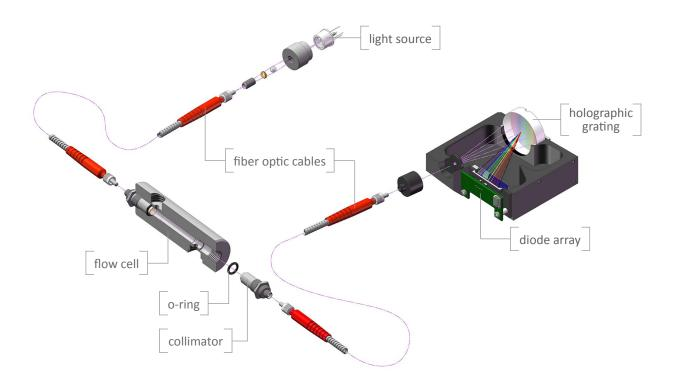
- » Continuously measures up to 5 chemicals' concentrations in a liquid or gas process stream
- » Suitcase enclosure made from Ultra High Impact structuraly copolymer for rugged portability
- » Totally solid state build with no moving parts modern design for low maintenance
- » Decades of field-proven performance in the world's harshest industrial environments



## OMA-206P Portable Process Analyzer

Applied Analytics Data Sheet No. DS-002A

### **Optical Assembly & Principle of Operation**



The OMA measurement cycle is virtually instantaneous, but it can be helpful to visualize it in stages:

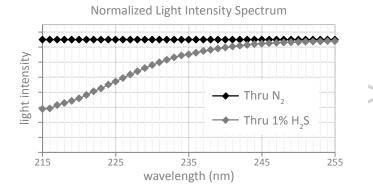
- (1) The white light signal originates in the pulsed Xe lamp that functions as the light source.
- (2) The signal travels via fiber optic cable to the flow cell. A collimator narrows the light beam.
- (3) The signal travels directly across the flow cell, interacting with the continuously drawn process sample.

(4) The signal exits the flow cell through a collimator, now containing the distinct absorbance imprint of the current chemical composition of the sample.

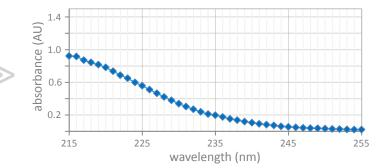
(5) The signal travels via fiber optic cable to the spectrophotometer.

(6) The signal is dispersed by the holographic grating. Each differentiated wavelength is focused onto a designated photodiode within the diode array.

(7) The absorbance spectrum is measured by plotting the lost light intensity at each wavelength:



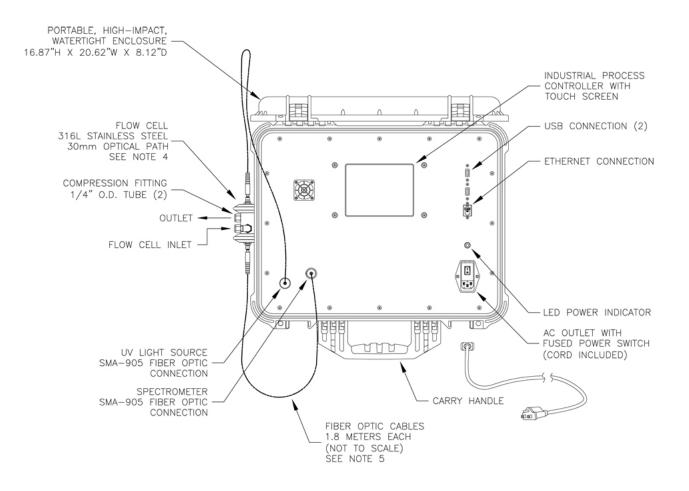




# OMA-206P Portable Process Analyzer

Applied Analytics Data Sheet No. DS-002A

### **OMA-206P** Technical Drawing



Applied Analytics Data Sheet No. DS-002A

All performance specifications are subject to the assumption that the sample conditioning system and unit installation are approved by Applied Analytics. For any other arrangement, please inquire directly with Sales.

Technical Data General			
Measurement Principle	Dispersive UV-Vis / SW-NIR absorbance spectrophotometry		
Detector	nova II™ Spectrophotometer		
Detector	Data sheet: http://aai.solutions/documents/AA_DS201A_novall.pdf		
Spectral Range	200-800 nm (UV-Vis model) or 400-1100 nm (SW-NIR model)		
Light Source	Standard: pulsed xenon lamp with average 5 year lifespan		
Fiber Optic Cables	Standard: 600 µm core 1.8 meter fiber optic cables (qty = 2) Data sheet: http://aai.solutions/documents/AA_DS206A_FiberOptics.pdf		
Sample Medium	Gas or liquid		
Sample Introduction	Standard: stainless steel 316L flow cell with application-dependent path length Options in data sheet: http://aai.solutions/documents/AA_DS206A_FiberOptics.pdf		
Sample Conditioning	Custom design if necessary		
Analyzer Calibration	If possible, analyzer is factory calibrated with certified calibration fluids; no re-calibration required after initial calibration; measurement normalized by Auto Zero		
Reading Verification	Simple verification with samples and self-check diagnostic		
Human Machine Interface	Applied Analytics standard HMI: industrial controller with touch-screen LCD display Data sheet: http://aai.solutions/documents/AA_DS202A_HMI.pdf		
User Interface	ECLIPSE <sup>™</sup> Runtime Software Data sheet: http://aai.solutions/documents/AA_DS203A_Eclipse.pdf		
Data Storage	Solid State Drive Data sheet: http://aai.solutions/documents/AA_DS204A_SSD.pdf		
Enclosure	Suitcase enclosure made from Ultra High Impact structural copolymer. The case is watertight, crushproof, and dustproof. It uses exclusively 1/4" (6.4 mm) neoprene o-ring and ABS latches with perfect seal.		
Enclosure Certification	NATO codified; MIL C-4150J; IP-67; STANAG 4280; ATA 300 Please inquire for other certifications.		
Measuring Parameters			
Repeatabilty	±0.5% of scale		
Photometric Accuracy	±0.004 AU		
Sample Conditions			
Sample Temperature	Standard: -20 to 70 °C (-4 to 158 °F) Optional: up to 150 °C (302 °F) with cooling extensions Contact AAI for temperatures above 150 °C (302°F)		
Sample Pressure (max)	Using immersion probe: 100 bar (1470 psig) Using standard flow cell: 206 bar (3000 psi)		
Ambient Conditions			
Analyzer Environment	Indoor/Outdoor (no shelter required)		
Ambient Temperature	Standard: 0 to 35 °C (32 to 95 °F) With optional temperature control: -20 to 55 °C (-4 to 131 °F)		

Applied Analytics Data Sheet No. DS-002A

Physical Specifications			
Dimensions	16.87" H x 20.62" W x 8.12" D (428mm H x 524mm W x 206mm D)		
Weight	25 lbs. (11 kg)		
Wetted Materials	Standard: K7 glass, Viton, stainless steel 316L Various custom materials available — please inquire.		
Utility Requirements			
Electrical Requirements	85 to 264 VAC 47 to 63 Hz		
Power Consumption	45 watts		
<b>Outputs/Communication</b>			
Outputs	1x galvanically isolated 4-20mA analog output per measured analyte 2x digital outputs for fault and SCS control Optional: Modbus TCP/IP; RS-232; RS-485; Fieldbus; Profibus; HART; more		
I/O Electronics	Voltage/Current Interface Module (i.e. I/O Board) Data sheet: http://aai.solutions/documents/AA_DS205A_VCIM.pdf		



is a registered trademark of Applied Analytics, Inc. | www.aai.solutions

Headquarters Applied Analytics, Inc. Burlington, MA   sales@aai.solutions	Asia Pacific Sales Applied Analytics Asia Pte. Ltd. Singapore   sales@appliedanalytics.com.sg	India Sales Applied Analytics (India) Pte. Ltd. Mumbai, India   sales@appliedanalytics.in
North America Sales Applied Analytics North America, Ltd. Houston, TX   sales@appliedanalytics.us	Middle East Sales Applied Analytics Oil & Gas Operations, L.L.C Abu Dhabi, UAE   sales@appliedanalytics.a	
<b>Europe Sales</b> Applied Analytics Europe, AG Genève, Switzerland   sales@appliedanalytics.e	Brazil Sales Applied Analytics do Brasil u Rio de Janeiro, Brazil   vendas@aadbl.com	.br

© 2017 Applied Analytics, Inc. Products or references stated may be trademarks or registered trademarks of their respective owners. All rights reserved. We reserve the right to make technical changes or modify this document without prior notice. Regarding purchase orders, agreed-upon details shall prevail.